Instructions for ordering Swiss Bionic iMRS Omnium1 2.0 PEMF System

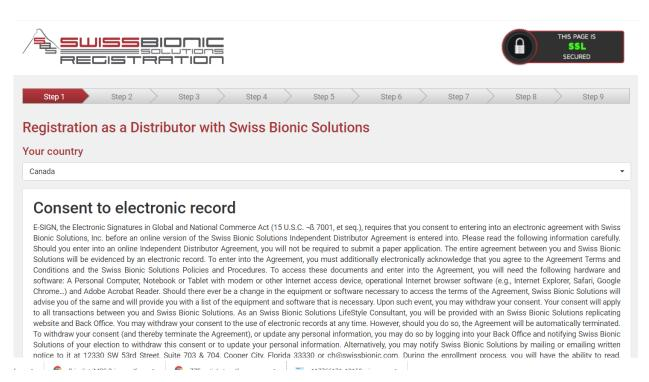
(Updated January 2021)

Go to my website: https://joyfulhealthstore.omnium1.com/en/

Once you are on that website, you will see my name (Diana Walker) as the "Contact Person" at the top left.

Click on the GREEN BUTTON on that webpage which says "Buy and Register Now". From this point it will STEP YOU THROUGH the process!

<u>STEP 1</u> ~ Registration as a Distributor with Swiss Bionic Solutions Choose your country and agree to the "Consent to Electronic Record"

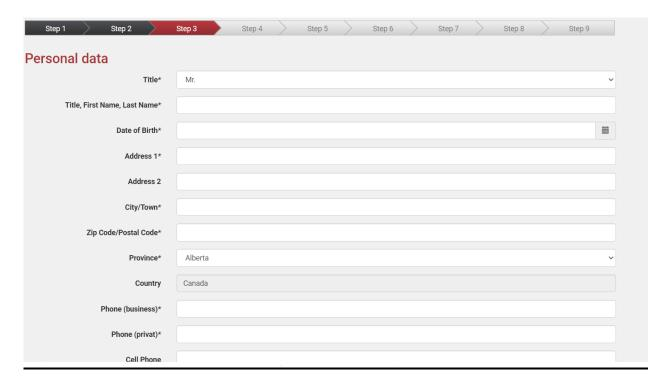


STEP 2



~ Already A customer of Swiss Bionic Solutions? Choose NO

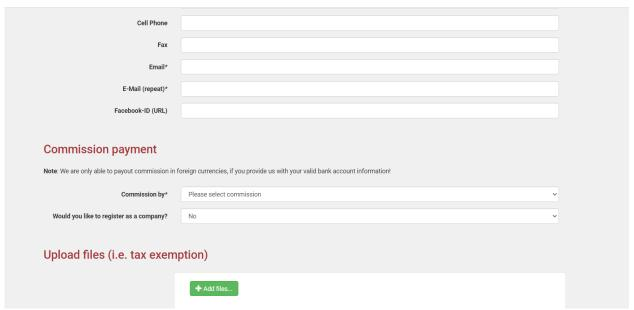
STEP 3 (a)



~ Personal Data (Name, Birthday, Address, Phone(s) & Email; NOTE: Everything with a "star" beside it must be filled in.

Your Email will be used to send you a shipping TRACKING # once your order is shipped!

STEP 3 (b)



Commission Payment - In Canada & USA, we can ONLY receive it as a "check" . . . so choose "check". (cheque)

Register as a Company (usually "No" ~ unless you will do this other than as a proprietorship);

Upload Files? ~ (No, you do not need to do anything in this section).

STEP 3 (c) ~ Important: here you need to choose a "Username & Password"



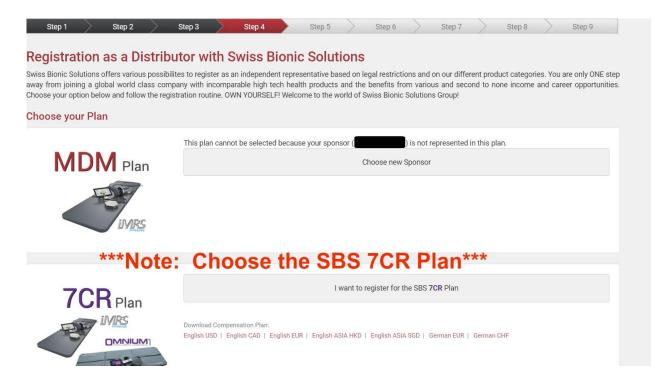
USERNAME ~ this will become your "Website Name" so you can give it out to others who know you and are looking to purchase a mat. (i.e. www.yourname.omnium1.com)

As the "referring party", Swiss Bionic	sends you a commission as a THANK
YOU! Most people simply use their i	name
User Name =	(your name, or other words, as you wish it
displayed in example above)	

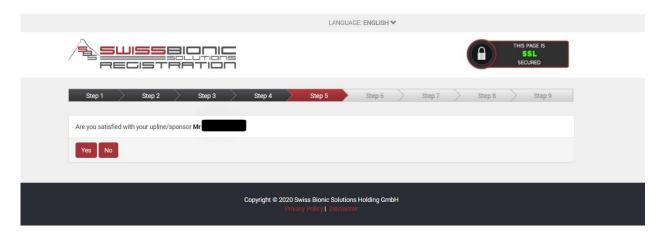
PASSWORD ~ Choose whatever you like (I'd suggest to keep your Password simple; and be sure to record it somewhere). It will be used to get into the "back office" of your website for stats, downline info, marketing material, etc.

STEP 4

IMPORTANT – Choose "I want to register for the SBS 7CR Plan" (ignore the MDM Plan)



STEP 5

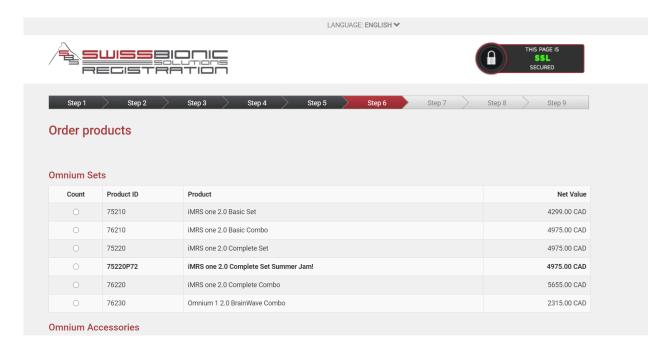


~ Are you satisfied with your upline/sponsor ____Diana Walker___ (Has my name there) Choose YES

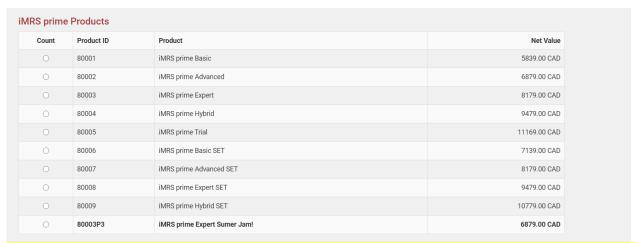
STEP 6

~ Asks for your order, and a Shipping Address (if different from your home address). Choose the current month's special (ask Diana for that)

Email: joyfulhealthstore@gmail.com Phone: 250-833-8781 or use this form: https://myjoyfulhealth.com/contact/

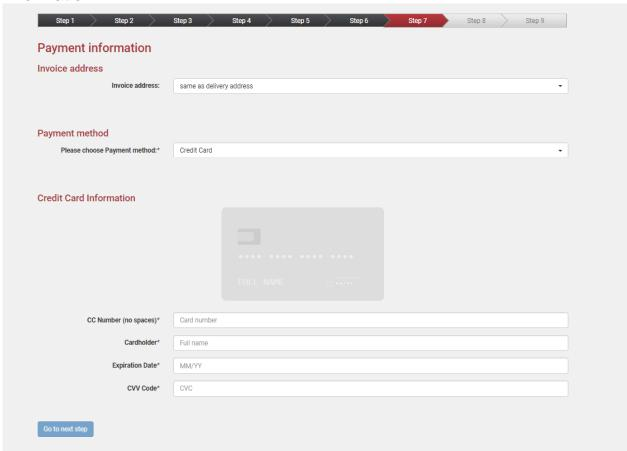


Omnium1 Sets above are listed iMRS one 2.0 (which means Omnium1 2.0) - Check out the Special ~ order that, or whichever bundle fits you. . Ask me for the current month's Swiss Bionic Price List and Special for the Omnium1 or for the iMRS Prime. Be sure to state Canada or USA Price Lists.



iMRS Prime products above are listed - Check out the current month Special ~ order that, or whichever bundle fits you. Ask me for the current month's Swiss Bionic Price List and Special for the Omnium1 or for the iMRS Prime. Be sure to state Canada or USA Price Lists.

<u>STEP 7</u> ~ Payment Information ~ Invoice Address / Payment Method / Credit Card Information



Diana Walker, Swiss Bionic Lifestyle Consultant ~ <u>joyfulhealthstore@gmail.com</u> 250-833-8781 **iMRS Omnium1 2.0 Swiss Bionic Ordering Instructions January 2021** No need to add "invoice or billing address" if you want it all to go to your home address.

Payment Type ~ Credit Card is the fastest and it is a secure site

STEP 8 ~ This step asks you to review your info and order

STEP 9 ~ This step provides you with feedback that you were successful in placing your order . . . plus tells you CONGRATULATIONS!

It also provides you with your "REP ID #", reminds you of your UserName & Password, plus provides you some websites for information and how to contact Swiss Bionic Solutions.

Be sure to print that page, or write down the info. Then you will be complete in all the steps and can exit the website! Yes ~ CONGRATULATIONS!!!

NOTE: An invoice will come with your order (unless you request it sent separately). Keep it in a safe place because in the upper right corner of your invoice is your <u>Customer Number</u> (which is different than your Rep ID; and is needed to use your warranty). When your system arrives, on your invoice, make note of the Serial Numbers from your: Omnium1 Android Tablet and D/A Converter Or iMRS Prime Control Unit and iMRS Prime Connector Box.

https://myjoyfulhealth.com/what-is-pemf/

https://myjoyfulhealth.com/about/

iMRS = Intelligent Magnetic Resonance Stimulation **PEMF** = Pulsed ElectroMagnetic Frequency (or Field)

MRS2000 = Magnetic Resonance Stimulation 2000 Series - Available originally since 1995) (discontinued July 2020/replaced by iMRS Prime)

Omnium1 = Name for the PEMF Mat that is best for Home Use (the one I use) (also called Omni Mat)

Available since 2015. Only Android-Tablet-based system in the world. Upgraded to Omnium1 2.0 in 2018.

iMRS Prime = New in July 2020, with FIR (Far InfraRed) / replaces iMRS 2000

Go to my website: https://joyfulhealthstore.omnium1.com/en/

